Economic Resilience Dashboard



Tracking the Greater Manchester Economy

economy, recovery from the Covid-19 crisis and other emerging issues.

The data is divided into seven sections:

- Labour Market provides leading indicators on employment and economic activity.
- Household Finances and Cost of Living provides data on pay, debt and inflation.
- Business Outlook provides data gathered by GM based organisations on business sentiment and confidence.
- Business Lending and Credit Risk provides information on coronavirus support measures and SME Lending.
- Behavioural Insights provides information on the movement of people across GM.
- National Indicators provides leading indicators on the state of the economy nationally.
- International Trade provides the most up to date information available on exports at different geographies.

The economic data in response to Covid-19 and other events is changing rapidly with new datasets becoming available and others being withdrawn on a regular basis. The dashboard will be updated with the best available data each month with the resultant analysis described in the Analysis tab.

We would welcome feedback on alternative measures to be included in the dashboard or insights on the data provided. If you have any feedback please email jack.james@greatermanchester-ca.gov.uk.



Analysis







92,410

GM residents were in receipt of unemployment benefits in June, a decrease of 0.7% since May.

10.392

4-week average of online job postings in week ending 25th June 2022. This is 2.4% lower than the 4 weeks to 28th May.

8.2%

UK Inflation as measured by the Consumer Price Index (including Housing costs) was 8.2% in the 12 months to June '22. This was a 0.3 percentage points increase on the April figure of 7.9%.

During the last month, the likely scale of the forthcoming rise in household energy bills in October has increased substantially. In May, both Ofgem and the Bank of England were forecasting a further 40% rise in bills – analysts are now forecasting this rise is likely to be around 65%, raising average annual bills to £3,244 a year. This level of rise in likely to place significant additional stress on household finances. The enhanced package of support previously announced by the Government (£400 for all bill payers + £650 for those in receipt of means tested benefits) will not cover the full costs of the rise for many households. Forecasts do not currently suggest the cap will fall back when next reviewed in January with current expectations for a further, more modest rise of around 4%.

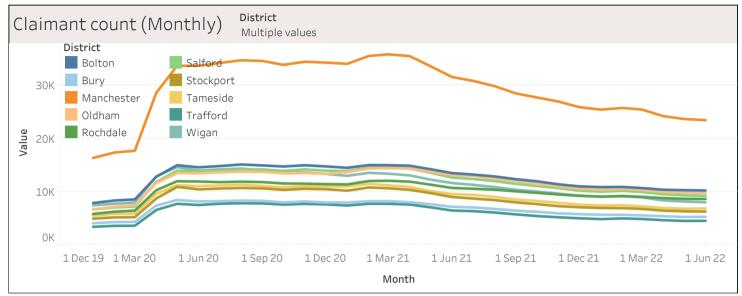
Road fuel prices also continued to rise in the last month. Average petrol prices rose by 9.6% to £1.91 per litre in the month to 4 July. Diesel prices rose by 7.9% across the same period.

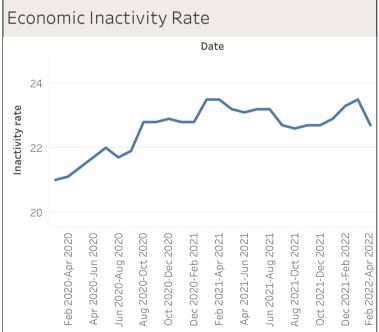
Inflation stabilised at a high rate in the most recent figures for May, reaching 9.4% on the widely used CPI measure of inflation, an increase of 0.3 percentage points on the previous month. Inflation is now at its highest level since 1982. Unsurprisingly, respondents to the Growth Company's survey of businesses reported the most prominent impact on trading came from continued rising costs.

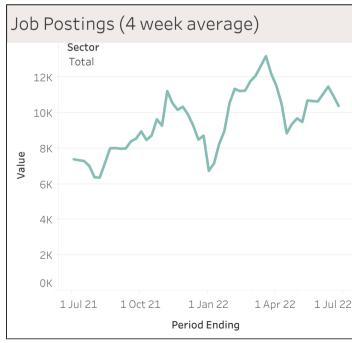
Monthly data on wages in GM shows that, when adjusted for inflation, the median wage in the city region fell by 2.2% in the last 12 months demonstrating the impact wages failing to keep pace with the high inflation rate.

Reflecting the worsening state of household finances, **UK Consumer Confidence has continued to fall, decreasing by a further point to -41 in June 2022.**Consumer confidence is now lower than at any point during the pandemic.

Labour Market







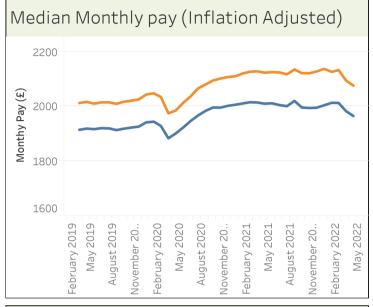
Key Facts

The number of claimants decreased by -0.7% to 92,410 between May June. The decline in GM was less than the UK average which declined by -1.2%. BetweenJune 2021 and June 2022, claimants have fallen by 26% in GM.

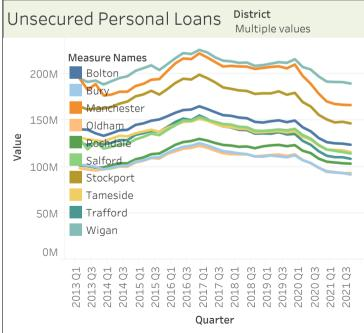
The number of people neither working nor seeking employment stood at 1,020,380 in the three months to April 2022 in the NW of England. This total was 30,850 lower than the three months to March 2022.

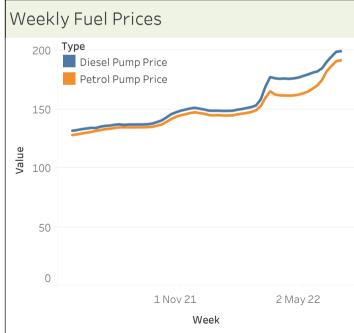
The 4-weekly average of online job postings decreased to 10,392 on 25th June 2022. This is -2.4% lower than the 4 weeks to 28th May 2022.

Household Finances and Cost of Living









Key Facts

Median monthly pay adjusted for inflation in Greater Manchester was £1,965 in May, compared to £2,076 for the UK, according to PAYE RTI data. Median monthly pay in GM has decreased by -2.2% since May 2021, in line for with the -2.2% decrease for the UK as a whole.

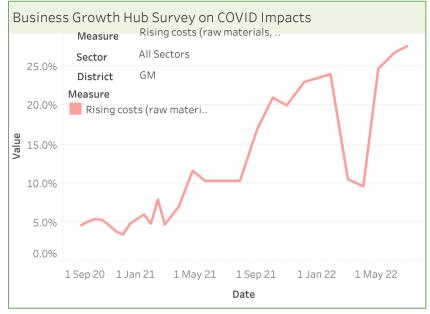
UK inflation as measured by the Consumer Price Index (Including Housing Costs) was 8.2% in the 12 months to June 2022.

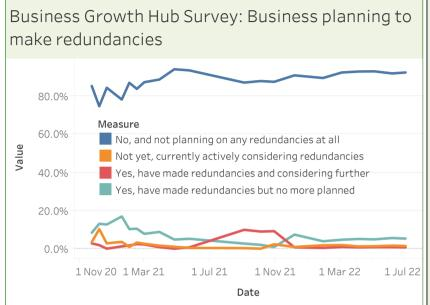
This was a 0.3 percentage points increase from the May figure of 7.9%. Inflation excluding housing costs was 9.4% in June.

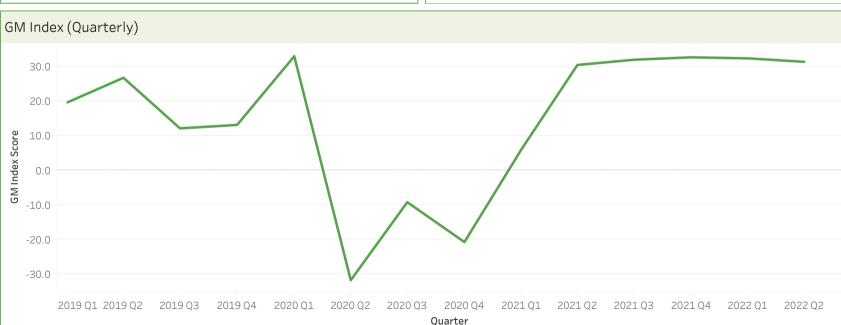
The value of Unsecured Personal Loans across Greater Manchester decreased by 0.9% from £1.27 billion in Q3 2021 to £1.25 billion in Q4 2021.

Petrol pump prices were 191.71p per litre in week commencing 4th July 2022, 9.6% higher than a month earlier. Diesel pump prices were 199.49p per litre, 7.9% higher than a month earlier.

Business Outlook







Key Facts

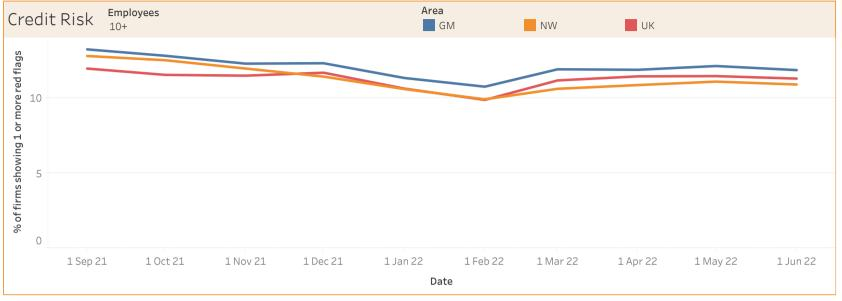
The most widely reported impact from the COVID crisis amongst businesses in the 12 weeks to the 1st July was rising costs. 27.6% of businesses reported rising costs of raw materials and other inputs. Previously, 27.0% of firms reported rising costs in the 12 weeks to 6th June.

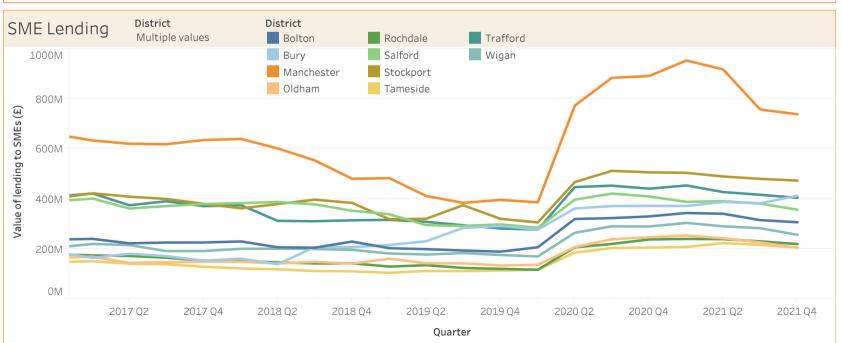
The number of firms that said they were considering making redundancies was 2.1% in the 12 weeks up to 1st July. 6.0% of firms said they had already made redundancies.

GM Chamber's GM Index decreased from 32.3 in Q1 2022 to 31.3 in Q2 2022. This is the sixth consecutive positive score since Q1 2021.



Business Lending and Credit Risk





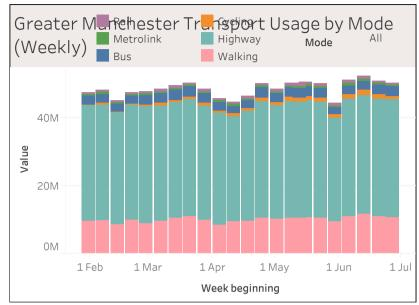
Key Facts

11.9% of all firms with
10 or more employees in
GM had 1 or more red
flags in the month to 1st
June 2022, compared to
10.9% for the North
West and 11.3% for the
UK as a whole.
Previously, 12.1% of
firms in GM had 1 more
red flags in the month to
1st May.

The value of loans to Small and Medium Sized Enterprises (SMEs) decreased by -3.0% from £3.68 billion in Q3 2021 to £3.57 billion in Q4 2021. This data includes loans issued under the CBILS and BBLS schemes.



Behavioural Insights







Key Facts

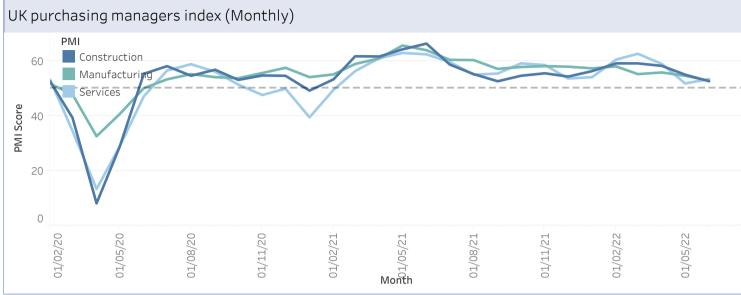
There were 50.4 million passenger journeys across all modes of transport in Greater Manchester in week commencing 27th June 2022. Total passenger journeys are now roughly equal to pre-crisis levels.

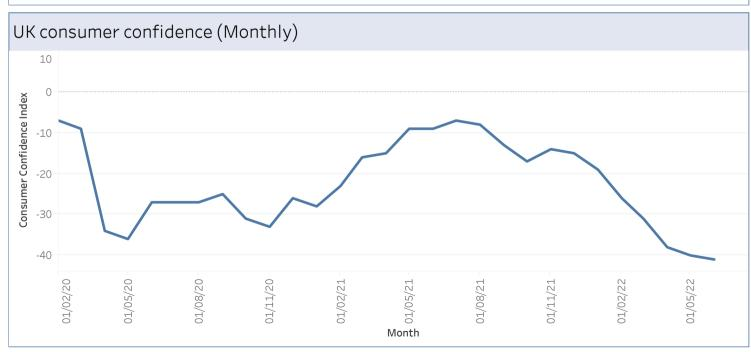
The Centre for Cities
Workers index
which looks at
workers in the city
centre in the
daytime on
weekdays averaged
87.55 in the week
commencing 25th
April 2022. The
pre-lockdown
baseline is 100.

Google Mobility
data for GM shows
that the weekly
average number of
people moving
through workplaces
was -21.9% below
the baseline in week
commencing 27
June.



National Indicators





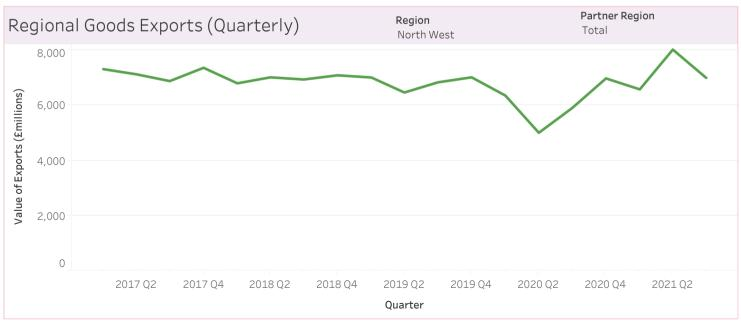
Key Facts

Two out of three sectoral PMI's decreased in June 2022, Manufacturing PMI decreased from 54.6 to 52.8, Construction PMI decreased from 55.0 to 52.6 and Services PMI increased from 51.8 to 53.4.

The UK Consumer
Confidence Index
decreased one point
to -41 in June 2022.
Consumer confidence
is lower than at any
point during the
pandemic.

International Trade





Key Facts

Export documents processed by the GM Chamber of Commerce decreased by -1.3% between May and June, from 2,070 to 2,044. The total number of export documents is down -13.1% since June 2021.

The total value of goods exports from the North West was £7.0 billion in Q3 2021, 18% more than Q3 2020. The total value of UK exports was £75.7 billion in Q3 2021, 5% less than Q3 2020.

Definitions

Labour Market

Claimant Count - This data is taken from a monthly statistical release by the Office for National Statistics.

Alternative Claimant Count experimental statistics measure the number of people claiming unemployment related benefits by modelling what the count would have been if Universal Credit had been fully rolled out since 2013 (when Universal Credit began) with the broader span of people this covers.

Economic Inactivity - This data is taken from a quarterly release by the ONS. Economic inactivity refers to people who are not participating in the labour market: they are neither working nor seeking employment.

Job Postings - Job postings data is taken from Burning Glass and updated on a weekly basis. This measure indicates new job vacancies posted in that week for GM as a whole. New job postings are averaged over 3 weeks.

Household Finances and Cost of Living

Median Monthly Pay - Taken from the ONS's monthly experimental release using PAYE data. Median monthly pay shows what a person in the middle of all employees would earn each month. The median pay is generally considered to be a more accurate reflection of the "average wage" because it discounts the extremes at either end of the scale.

Unsecured Personal Loans - This is taken from UK Finance's quarterly statistical release and shows statistics on the geographic distribution of personal loans by certain UK lenders (Barclays, CYBG, Lloyds Banking Group, HSBC, Nationwide Building Society, Royal Bank of Scotland and Santander UK in Great Britain; Bank of Ireland, Danske Bank, First Trust Bank, Nationwide Building Society and Ulster Bank in Northern Ireland).

Inflation - This data is taken from a monthly release by the Office for National Statistics. The Consumer Prices Index including owner occupiers' housing costs (CPIH) is the most comprehensive measure of inflation. It extends the Consumer Prices Index (CPI) to include a measure of the costs associated with owning, maintaining and living in one's own home. Known as owner occupiers' housing costs (OOH), along with council tax.

Weekly Fuel Prices - This data is taken from a weekly release by the Department for Business, Energy and Industrial Strategy. It provides average UK retail pump prices.

Business Outlook

Growth Company Business Survey - Figures relating to the impact of COVID-19 on business are **taken from the Growth Company's monthly business survey**. The survey covers all businesses that are Growth Company Clients, this means that some businesses outside of GM that access Growth Company services may be included in the dataset.

GM Index - The Greater Manchester Index is a quarterly composite indicator taken from seven measures in the Greater Manchester Chamber of Commerce's Quarterly Economic Survey. Those seven indicators are Domestic Sales, Advance UK Orders, Export Sales, Advance Overseas Orders, Capacity Utilisation, Turnover Confidence, Profitability Confidence.

Business Support and Lending

Credit Risk - This data is provided on a monthly basis by RedFlag, a provider of real-time business intelligence. The data shows businesses that have 1 or more 'red flags', this means that they are at risk of potential insolvency.

SME Lending - This is taken from UK Finance's quarterly statistical release. Trends covering member lending to UK small and medium sized enterprises (SMEs). Data is shown for loans and overdrafts across postcode sectors. This data includes loans made under CBUS and BBUS.

Behavioural Insights

Google Mobility Data - This data is from Community Mobility Reports published by Google. The reports chart movement trends over time by geography, across different categories of places such as retail and recreation, groceries and pharmacies, parks, transit stations, workplaces, and residential.

Greater Manchester Transport Usage by Mode - This data is provided by Transport for Greater Manchester and measures the number of passenger journeys on each mode of transport (Car, Bus, Rail, Cycling, Metrolink).

Workers Index - This data is taken from the Centre for Cities Workers Index released on a monthly basis. The index looks at city-centre workers in the city centre in the daytime on weekdays, compared to a pre-lockdown baseline of 100. The index uses anonymised mobile phone data from Locomizer.

National Indicators

Purchasing Manager's Index - The Purchasing Managers' Index (PMI) is an index of the prevailing direction of economic trends in the manufacturing, service and construction sectors. It consists of a diffusion index that summarizes whether market conditions, as viewed by purchasing managers, are expanding, staying the same, or contracting. The Index is published on a monthly basis by IHS Markit Economics. The purpose of the PMI is to provide information about current and future business conditions to company decision makers, analysts, and investors.

Consumer Confidence - In the United Kingdom, the consumer confidence survey measures the level of optimism that consumers have about the performance of the economy in the next 12 months. Published on a monthly basis by GfK. The GfK Consumer Confidence is derived from the survey of about 2,000 consumers which are ask to rate the relative level of past and future economic conditions including personal financial situation, climate for major purchases, overall economic situation and savings level.

International Trade

Export Documents - This is a monthly count of the number of export documents processed for GM businesses, as reported to GMCA by the GM Chamber of Commerce. It gives an indication of the level of international trade happening in GM in the month.

Regional International Trade - This data is published by HMRC on a quarterly basis. The data combines EU and Non - EU trade for all regions of the UK.